

Stewart Superior Catalog 2007

HERE AT STEWART SUPERIOR WE LOVE COLOR. IN FACT, WE LOVE COLOR SO MUCH, WE'RE NOW PRINTING A FULL COLOR CATALOG, WITH OVER 12 PAGES OF SAMPLES AND INK COLOR SWATCHES. CHECK OUT THE NEW COLORS IN OUR EVER POPULAR MEMORIES LINE OF PREMIUM INKPADS AS WELL AS THE EXCITING NEW MEMORIES MISTS. HAVE YOU TRIED THE PALETTE STAMP AND STICK GLUEPAD YET? WELL BE SURE TO CHECK THAT OUT ON PAGES 4-5. SCATTERED THROUGHOUT YOU'LL FIND TIPS AND TECHNIQUES FOR EVERY STYLE; SCRAPBOOKING, PAPER CRAFTING, HOME DECOR, RUBBER STAMPING AND MORE. STEWART SUPERIOR IS COMMITTED TO PROVIDING QUALITY SERVICE AND VALUE TO OUR TREASURED CUSTOMERS AND WE STRIVE TO CREATE COMMUNITY WITH OUR PARTNERS, ARTISTS, DESIGNERS AND STAFF.

BE SURE TO CHECK OUR WEBSITE FOR MORE INFORMATION AND PROJECT SAMPLES.

WWW.STEWARTSUPERIOR.COM

Every attempt has been made to represent true color samples of each of our products contained within the pages of our Product catalog. Stewart Superior cannot guarantee that the color is an exact match for the product







MARIA DELLOS & ELAINE BARR FOR THE ARTWORK FEATURED IN THIS YEARS CATALOG. ALSO TO HAMPTON ARTS FOR THE CLEAR STAMP SCROLLIE DESIGN FEATURED IN THE BORDER OF EACH PAGE. PHOTOGRAPHY BY ANDRE Cox.

Jable of Contents

PALETTE STAMP & STICK GLUEPAD PROGRAM

PALETTET HYBRID INKS

Memories Premium Quality Ink Program

Memories Mists Program

Accessories, Powders, Cleaners

PROJECT GUIDE AND CLEAR STAMP MANUFACTURING

Pages 4-5

Pages 6-7

Pages 8-9

Pages 10-11

PAGES 12-13

Pages 14-15

Jemories...

CHALK **PIGMENT** METALLIC Mists

STAMPERS. SCRAPBOOKERS AND CRAFTERS EVERYWHERE CHERISH THEIR MEMORIES... THE MEMORIES INKPAD HAS DEMONSTRATED DEPENDABILITY, QUALITY AND DURABILITY FOR MANY YEARS, AND IS NOW AVAILABLE IN FOUR DIFFERENT TYPES OF INK; Dye, Pigment, Chalk and now Metallic! Each ink type has a different LOOK AND IT'S OWN CACHE OF AMAZING TECHNIQUES. LOOK FOR THESE GREAT INKS IN FULL SIZE PADS, CUBE SETS AND RE-INKERS!

MEMORIES MISTS ARE NOW AVAILABLE IN OVER 20 DIFFERENT, GORGEOUS COLORS, INCLUDING WHITE. THEY ARE THE PERFECT TOUCH FOR A WHOLE RANGE OF STUNNING PROJECTS, INCLUDING BRASS STENCIL CARDS AND SCRAPBOOKS, T SHIRTS AND HOME DECOR! USE WITH THE MEMORIES CHALK INKS FOR UNBELIEVABLE RESULTS!

ALL MEMORIES INKS ARE ACID FREE. ARCHIVAL AND NON HAZARDOUS.



STAMP & STICK GLUFPAD **METALLICS**

WATERMARK

THE PALETTE HYBRID INKPAD REPRESENTS THE LATEST INNOVATION IN STAMPING INK TECHNOLOGY. IT ELIMINATES ALL THE CONFUSION OVER WHICH INK TO USE FOR WHAT SURFACE - BECAUSE IT WORKS ON EVERYTHING. THE PALETTE LINE ALSO FEATURES OUR STAMP & STICK GLUEPAD, A HEAT-ACTIVATED PAD FOR GLUING GLITTERS, METAL LEAF AND MORE.

THE PALETTE LINE IS AVAILABLE IN ATTRACTIVE CLAMSHELL PACKAGING WITH COLOR SAMPLE PICTURES AND INSTRUCTIONS. YOU'LL FIND THE WHOLE RANGE OF PALETTE PRODUCTS ON PAGES 4-7.

ALL PALETTE HYBRID INKS ARE ACID FREE, ARCHIVAL AND NON TOXIC.

Palettem Stamps Stick Gluepad Program



Glue in an inkpad! Heat to activate and adhere glitters, powders metal leaf and more!



Palettern Stamp & Stick Gluspad Kit

Now Packaged in an easy to display clamshell, featuring Project Samples and Instructions! Perfect for use with Metal Leaf. Glitter and Accent Powders. Use on coated cardstock for perfect results everytime! 1 Gluepad with 1/2 oz Refill Available open stock Package Size 4 3/4 x 7 1/4



Paletterm Stamp & Stick <u> Slitters</u>

Standard grain Glitters come packaged in monotone kits of four sparkling colors. Use with the Gluepad for a smooth glitter bling.Kit Includes 4, 3gm bottles with project examples & instructions. Available open stock Package Size 6 x 8 3/4



· Section -tileness Savier · Cheralitation e Aumy

Palettem Stamp & Stick accent Powders

Metallic Accent Powders add the most exquisite metallic sheen to any craft project. When using with the Gluepad, no extra seal is needed, the Gluepad holds it on! Kit Includes 4, 3gm bottles with project examples and instructions.

Available open stock Package Size 6 x 8 3/4



PALETTE STAMP & STICK ACCENT POWDER SWATCHES SHOWN ON A LIGHT AND A DARK SURFACE

GOLDS

Interference Gold

Antique Gold

Aztec Gold

Sunset Gold



Interference Red Pink Salmon Red Russet Super Russet




BLUES Interference Green Interference Blue Duo Blue/Yellow Turquoise Duo Green/Yellow Sky Blue Spring Green

Antique Bronze Antique Copper Antique Silver Carbon Black



Palettem Stamp & Stick Gardstock

Available in white and black, 25 sheet packs of 8 1/2 x 11 coated cardstock. Use with Glitter for brilliant results!













BLUES Iridescent Blue Turquoise Laser Blue

NEUTRALS Ultrafine Prisma Hologram Silver Sand Black





Palettem Hybrid Inkpad Program

Eliminate all the confusion over which ink to use for what surface. Hvbrid Inks work on them all!







Obsidian Rainbow RAINBOW RAINBOW RAINBOW

Palettern Hybrid Cube Sets

The same wonderful hybrid inks packaged in cube sets. These rainbow themed packs are a great way to try out all of the Palette colors. Small and easy to store, these color cubes can go everywhere your imagination takes you! 4 Individual Cubes per pack Package Size 2 x 6 3/4





Paris Lights, Claret, Chartreuse, Seascap Lautreo Moulin Rouge, Cognac, Landscape, Beaux Arts Blue Monet Reflection Blue, Belle Rose,

Iris, Waterlily Green

Morisot Burnt Sienna, Haystack, Raw Sienna, Orangerie Van Logh Starry Night, L'amour Red, Sunflower, Viridian Leaf

> Renoir Cote d'Azure, Boudoir Blush, Giverny Green, Violette





Palettern Hybrid Ink Kit

Paper, glass, fabric, clay and more! Palette Hybrid inks dry quickly on paper and porous surfaces and requires a heat-set on glossy surfaces and fabrics. Acid Free Archival Non Toxic Now Packaged in an easy to display clamshell, featuring Project Samples and Instructions! 1 Hybrid Inkpad with 1/2 oz Refill Available Open Stock Package Size 4 3/4 x 7 1/4 Inkpad size is 3 3/4 x 2 3/4

A slow drying, multi purpose ink designed for use with embossing powders, also as a watermark and a resist. Packaged in an easy to display clamshell, featuring Project Samples and Instructions! Acid Free Archival Non Toxic



Memories Inkpads

All Memories Inkpads Feature

- ★ A Raised Pad Surface for Inking all Stamp Sizes
- ★ Are Available in Full Size Pads, Cubes and Refills
- ★ Acid Free Archival and Fade Resistant Ink Formula



ACTUAL SIZE 2 1/4 x 3 1/2

₩ WATERPROOF FOR USE WITH WATERCOLORS & MARKERS


ANTIQUING, AGING AND MORE!



NEUTRALS: Black, Artprint Brown, Brown, White

Memories Cubes 1

- ₩ Four Cube Inkpads per Set



Peach Vanilla Wheat Yellow Green Celery Sage Silver Rainbow Rainbow Rainbow

Lipstick Candy Golden Desert Peachy Cotta Mango Sunkiss Peach Keen







Velvet Baroque

Larger chip sizes indicate the newest colors added to the Memories line.

PIGMENT

- ON MANY SURFACES
- ₩ HEAT SET ON FABRIC, CLAY
- & OTHER POROUS SURFACES







- # Dries with a soft, chalky texture
- Colors Marked with a Star are

 COORDINATED WITH THE MEMORIES MISTS
- **STRIKING ON DARK, GLOSSY, MATTE** AND VELLUM PAPERS
- Cube Set Colors CUBE INKPAD Delicate Rose, Cloudy Coral, Angelic PInk METALS:BRONZE, SILVER Evergreen, Dusty Lim Pale Olive, Frosted PPER, GOLD SPECTRUM: BLUE, TEAL





- **★ STUNNING METALLIC SHEEN** FOR DIRECT TO SURFACE
- & STAMPING TECHNIQUES
- # HEAT SET ON FABRIC, CLAY
- & Other Porous Surfaces



Rainbow Rainbow Rainbow

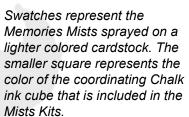
Gauzy Beige, Milky White

Create fantastic textured effects on any surface with the new easy to use Memories™ Mists.



Multi Purpose Ink works ON MANY SURFACES

- ★ ACID FREE ARCHIVAL AND FADE RESISTANT
- ₩ HEAT SET ON FABRIC, CLAY & Other Porous Surfaces









Strawberry Jam Chalk Ink Tomato Sauce Chalk Ink Cloudy Coral Chalk Ink



Willow Moss Chalk Ink

Liquid Pine Mist

Mulberry Spice Chalk Ink Royal Velvet Chalk Ink







Blue Lagoon Mist Blackberry Cobbler Chalk Aquamarine Chalk Ink

Azure Sky Chalk Ink





Pesto Chalk Ink



Milky White Chalk Ink



Gingerbread Chalk Ink

Winter 2007

ACID FREE & ARCHIVAL


Memories Mists Kits

Create spectacular effects with the Memories Mists and coordinating Memories Chalk Ink cube. Each kit includes one 2 oz bottle of Mists, one Chalk ink cube, plus full color sample pictures and project instructions, all packaged in an easy to display clamshell. Mist and Chalk Cube Available Open Stock

Package Size 4 1/2 x 7





Collection 2006











Wheatgrass Mist

image. As always finish off with a gentle Mist of color or white.

Snowy Evergreen Chalk Ink Misty Teal Chalk Ink

Blueberry Shake Mist Lavender Tea Mist





Diet Cola Mist





Amaretto Mist Shadow Gray Chalk Ink

Pale Ale Mist Creamy Coffee Chalk Ink Washed Tan Chalk Ink



Cleaners, Powders Accessories





When Stamp Chamer provides amazing cleaning of both clear and rubber stamps. Use with a Double Scrubber Pad for best results. Ultra Clean™ will clean your stamps so well that you can go from stamping dark inks to light inks without worrying about the dark ink affecting the lighter shades. Ultra Clean™ also keeps your stamp scrubber clean by washing most of the ink out of the scrubber when rinsed with water. Available in the 2 oz bottle Kit with Scrubber Cube, 2 oz and 8 oz Open Stock



Memories Metallic Markers

Nontoxic, odorless, archival, acid free and fade resistant, these markers are excellent for scrapbooks, dark papers, posters and card stock. The metallic ink flows smoothly at any angle for all types of crafting and home décor. Set 1- Glitzy Gold, Pink Ripples, and Emerald City Green

Set 2- Shimmering Silver, Starry Blue and Purple Quartz.

Embossing Jool Keat Gun

for art rubber stamping, scrapbooking and general crafting. Ergonomic pen shape with metal flip down stand and metal Speedball Rubber Brayer nozzle

Perfect for direct to paper techniques with inkpads and refills. Brayer roller snaps out of handle for easy cleaning





Stewart Superior Embossing powder is a fast melting powder that delivers rich colors and solid surface bonding. Available in 1 or 8 oz. solid top plastic containers.



A fine detail powder in shades that match the Cloisonne line of enamel powders.











Midas Platinum





Large grain enamel powders, perfect for layered embossing or a one layer, raised, textured finish.



Burnished Rose Clear with a cherry

Apricot Parfait Feach with whole

























Our line of standard grain embossing powders in our most popular colors.



STEWART SUPERIOR WWW.STEWARTSUPERIOR.COM 800-558-2875 SALES@STEWARTSUPERIOR.CO











and storage.



Spot's forward by Elaine Barr Palette Burnt Sienna, Landscape, Giverny, Chartreuse and Viridian Leaf (for Basic Grey Chipboard Letters) Stamp & Stick Gluepad Variegated Blue Metal Leaf

Pea Green Vase by Maria Dellos Tall Vase made of resin, wood, terra cotta or plaster Memories Pinetree Green Palette Metallic Ink Satin Sage, Copper Penny Polymer Clay

#2325H Judi Kins Stamp GourdMaster Varnish

Barroque Chalk Card by Elaine Barr Memories Chalk Milky White, Muted Violet, Pesto, **Dusty Lime** Stencils from Dreamweaver

Gold Acanthus Card by Elaine Barr Palette Stamp & Stick Gluepad Palette Stamp & Stick Accent Powders Green Palette Metallic Copper Penny Memories Pigment Licorice Clear Filigree Embossing Powder Unknown Leaf Stencil, Hampton Arts Phrase Stamp

Lound Decembers by Maria Dellos Palette Stamp & Stick Glue Refill Variegated Green Metal Leafing Memories Chestnut, Black Ink Dye Top of Bottle Gourd (size will vary) & a separate piece of



Lound Neoklace by Maria Dellos Palette Metallic Buff Bronze Ink Gourd Piece GourdMaster Varnish GourdMaster Wood Filler

Metallic Butterfly Card by Elaine Barr Palette Metallic Plum Pearl, Copper Penny Vermillion Glow Palette Hybrid Noir Hampton Arts Clear Stamp Set "Wing It"

Stenciled Mini Dresser by Elaine Barr Palette Hybrid Burnt Sienna, Raw Sienna, Moulin Rouge White Acrylic Paint Handcut Stencil

Jacob's Journal by Elaine Barr Memories Pigment Cotton Candy, Rose Corsage, Tango Mango, Bluebird Love Clear Stamp Set from Hampton Arts

Lound Mecklace by Maria Dellos Memories Dye Chestnut Ink GourdMaster Varnish Turquoise Stone Seed Beads mixed with varnish

Party Card by Elaine Barr Memories Chalk Milky White. Agua Marine, Mulberry Spice, Pale Olive Dreamweaver Stencil Basci Grey Chipboard Letter



Memories Mists on fabric require a heat set with an iron on low no steam or a quick toss in the dryer. Let dry on it's on before heat setting for 30- 40 minutes.

Leaf John by Elaine Barr Memories Mists Whipped Cream, Margarita Leaf Stencil from Dreamweaver Happiness Ishirt by Elaine Barr Memories Mists Fruit Punch, Orange Juice and Mango Lemonade

Friends Journal Card by Elaine Barr Memories Chalk Ink Milky White, Agua Marine, Pale Olive, Pesto, Strawberry Jam Memories Mists Whipped Cream, Blue Martini and Bird Stencil from Dreamweaver Stencils Friends image from Hampton Arts

To achieve chalked look in stencil, apply Milky White Chalk with a stencil brush as the bottom coat. While still a little wet, apply next color of chalk. This allows the chalk colors to mix and create a chalky, fresco type effect. Continue to layer colors and White until desired chalkiness is



คึ่งอหลุง คือง by Maria Dellos Palette Stamp & Stick Refill Bottle and Paint Brush Cloisonne Bavarian Bronze Embossing Powder Palette Hybrid Beaux Arts Blue Ink Refill Palette Metallic Ink Refills: Sterling Silver, Copper, Pure Gold, Silky Obsidian,

Dragonfly Pot by Maria Dellos

Palette Stamp & Stick Accent Powders

Hero Arts Rubber Stamp Stampendous

Southwest Planter by Maria Dellos Memories Dye Black

Palette Hybrid Sunflower, Orangerie

Palette Stamp & Stick Gluepad

Sketchbook Rubber Stamp

Memories Dye Black

GourdMaster Varnish

Buff Bronze Dreamweaver Stencil Fratured Grape Pot By Maria Dellos Memories Dye Chestnut, Violet, Pinetree

Makin's Clav

Green, Sea Sponge for applying inks Large Terra Cotta Pot GourdMaster Wood Filler and Varnish Palette Knife, Plastic Grapes, Caulking Mix one 8 oz. jar of wood filler with 1/4 cup of

GourdMaster Varnish and apply with palette knife to the terra cotta pot. This mixture will air-dry and can be dried using heat tool. It will turn from a yellow to ivory when dry. Cut the plastic grapes in half and adhere to the pot with caulking to form a grape cluster. Add the plastic leaf with caulking to the top of the cluster and dry over night. Apply GourdMaste arnish all over the porous pot, making sure you cover all the textured areas well. Mix 1 then, of GourdMaster Varnish and 10 drops of chestnut ink together and sponge this mixture to the textured pot, avoiding the leaf and grape clusters

Mix the Pinetree Ink Dye with varnish (10 drops to 1 tsp. of varnish) sponge this on the leaves. Mix the Violet ink Dye with Varnish (10 drops to 1 tsp.)

When everything is dry, apply a final protective coat




Clear Stamp Manufacturing

Interested in developing a clear stamp product line?

Give us a call - don't go to market with anything less than Superior Clear_{TM}.

Our manufacturing service for Superior Clear_{TM} stamps is affordable and easy. All manufacturing duties are handled by our expert staff and you receive finished product ready for packaging. Or you can supply us with your packaging materials and we'll package them up for a small labor charge. There are many advantages with clear stamps such as no trimming, no cushion and no mounting labor or wood mount

costs. And the shipping costs less too!





Stewart Superior has been manufacturing clear photopolymer stamps since the late 1970's. That's over 25 years of experience and innovation, that we put into every order.

How can I tell the good from the bad? Since there are clear stamps on the market that are substandard quality-it's just good business to understand the difference. Here are a few tips on what to watch out for:

- 1. They don't adhere well to the clear blocks. Put the stamp on the block and tap the block on the table, if the stamp falls off they are low quality.
- 2. Examine the depth of the etching (depth of the stamp image). On low quality clear stamps it's much too shallow. Good quality clear stamps will be deeply etched similar to regular rubber stamps.
- 3. Stamps are too soft & gooey or too hard. Making premium quality clear stamps is not easy. It takes a lot of expertise. Due to the success of Superior Clear - many imitators have appeared. Many also use photopolymer. However, Superior ClearTM stamps are made with a proprietary photopolymer that is exclusive to Superior ClearTM. It is engineered to simulate the qualities of rubber. It has a hardness (durometer) equal to rubber and therefore handles ink - just like rubber for stamping crisp, clean images.
- 4. Pricing is suspiciously low.

Typically, premium quality photopolymer clear stamps are in the \$13 – \$14 retail price range for a set that measures about 4" x 6" and they will have deeply etched images. If you see really low prices for clear stamps... avoid them – they're probably molded vinyl and usually poor quality. Another way to recognize quality photopolymer stamps is that they are formed to the size and shape of the image. This means they don't need to be cut apart and will have very little excess edging around the image. The images are generally presented on a clear plastic carrier sheet from which they can be easily removed for project use, and then returned to the carrier sheet for hassle free storage.







WWW.STEWARTSUPERIOR.COM SALES@STEWARTSUPERIOR.COM